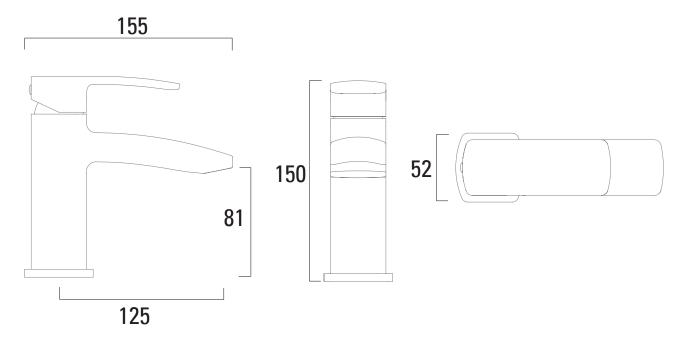
Sync Basin Mixer - T201102

## ROPER RHODES®

No.	Description	Code	Fixings Included
1	Sync Basin Mixer	T201102	YES
		Min Pressure:	0.3bar
		0.2bar	4 litres / min
	0.3bar	4.9 litres / min	
	0.4bar	5.7 litres / min	
	0.5bar	6.3 litres / min	
		1bar	8.9 litres / min
		2bar	12.6 litres / min

### Dimensions - T201102

Diagrams not to scale. All dimensions in mm (tolerance of +/-5mm)



\*Dimensions are subject to change, customers are advised to measure actual product before commencing installation.

### **FAQs**

What is the size of the tap tail connection? The tap tails have a standard 1/2" BSP fixing.

What bore is the tap tail? The tails have a 10mm internal bore.

What length are the tap tails? The tails are 300mm in length.

Does the tap come fitted with an aerator? Yes, the aerator comes pre-installed but can be replaced.

# ROPER RHODES®

Sync Mini Basin Mixer - T206102

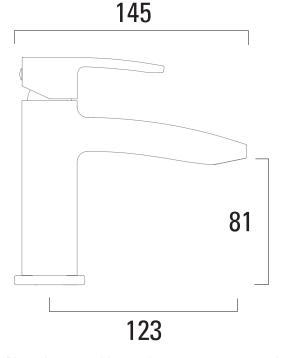
No.	Description	Code	Fixings Included
1	Sign Mini Basin Mixer	T206102	YES

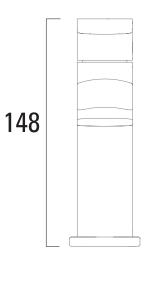


Min Pressure:	0.3bar
0.2bar	3.2 litres / min
0.3bar	3.8 litres / min
0.4bar	4.4 litres / min
0.5bar	6.4 litres / min
1bar	7.3 litres / min
2bar	9.6 litres / min

### Dimensions - T206102

Diagrams not to scale. All dimensions in mm (tolerance of +/-5mm)







\*Dimensions are subject to change, customers are advised to measure actual product before commencing installation.

#### **FAQs**

What is the size of the tap tail connection? The tap tails have a standard 1/2" BSP fixing.

What bore is the tap tail? The tails have a 10mm internal bore.

What length are the tap tails? The tails are 300mm in length.

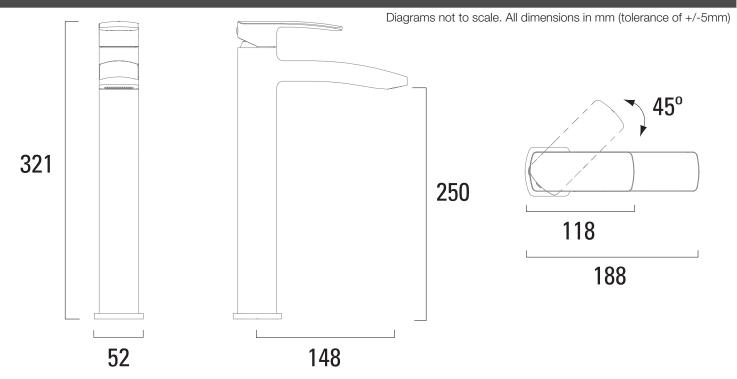
Does the tap come fitted with an aerator? Yes, the aerator comes pre-installed but can be replaced.

# ROPER RHODES®

Sync Tall Basin Mixer - T205002

No.	Description	Code	Fixings Included
1	Sync Tall Basin Mixer	T205002	YES
	0		
	100	Min Pressure:	0.3bar
		0.2bar	4.1 litres / min
		0.3bar	4.9 litres / min
		0.4bar	5.7 litres / min
		0.5bar	6.4 litres / min
		1bar	8.9 litres / min
		2bar	12.5 litres / min

### Dimensions - T205002



\*Dimensions are subject to change, customers are advised to measure actual product before commencing installation.

#### **FAQs**

What is the size of the tap tail connection? The tap tails have a standard 1/2" BSP fixing.

What bore is the tap tail? The tails have a 10mm internal bore.

What length are the tap tails? The tails are 300mm in length.

Does the tap come fitted with an aerator? Yes, the aerator comes pre-installed but can be replaced.

# ROPER RHODES®

Sync Bath Filler - T203202

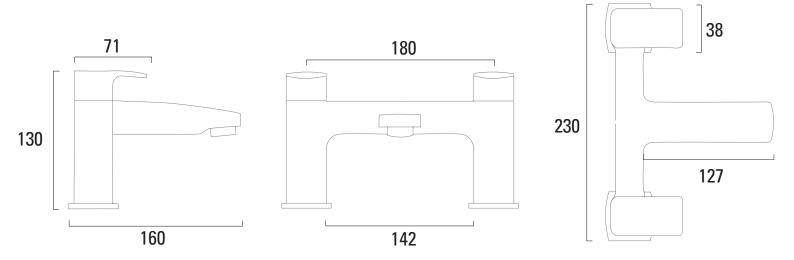
No.	Description	Code	Fixings Included
1	Sync Bath Filler	T203202	YES



Min Pressure:	0.3bar
0.2bar	11.3 litres / min
0.3bar	12.1 litres / min
0.4bar	13.3 litres / min
0.5bar	15 litres / min
1bar	21.4 litres / min
2bar	31.2 litres / min

### Dimensions - T203202

Diagrams not to scale. All dimensions in mm (tolerance of +/-5mm)



\*Dimensions are subject to change, customers are advised to measure actual product before commencing installation.

#### **FAQs**

Does the tap come fitted with an aerator? Yes, the aerator comes pre-installed but can be replaced.

What size plumbing fittings are needed for the threaded legs? This product will work with standard 3/4" plumbing fittings.

# ROPER RHODES®

Sync Bath Shower Mixer - T204202

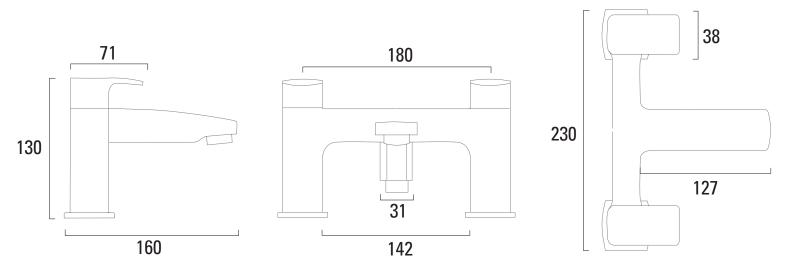
No.	Description	Code	Fixings Included
1	Sync Bath Shower Mixer	T204202	YES



Min Pressure:	0.3bar
0.2bar	10.1 litres / min
0.3bar	11 litres / min
0.4bar	11.7 litres / min
0.5bar	13 litres / min
1bar	18.6 litres / min
2bar	27 litres / min

### Dimensions - T204202

Diagrams not to scale. All dimensions in mm (tolerance of +/-5mm)



\*Dimensions are subject to change, customers are advised to measure actual product before commencing installation.

#### **FAQs**

Does the tap come fitted with an aerator? Yes, the aerator comes pre-installed but can be replaced.

What size plumbing fittings are needed for the threaded legs? This product will work with standard 3/4" plumbing fittings.

What size are the connections for the shower hose? The threaded connections on the shower hose are a standard 1/2" BSP connection.