


MAKING BATHROOMS BEAUTIFUL Technical Drawing & FAQ Data Sheets



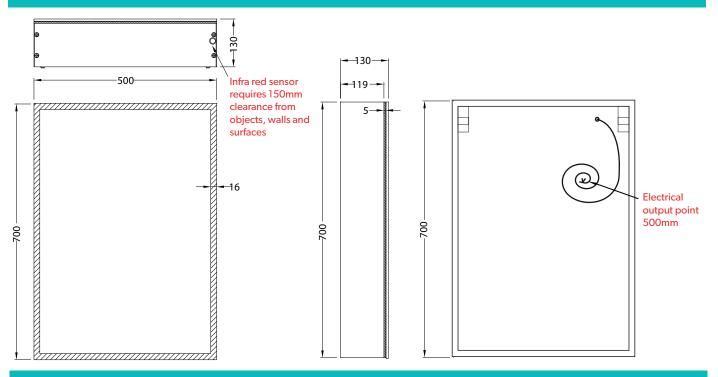
Qubic 50 Qubic 60 Qubic 80 Qubic 120

R171130 Ver No. 1.0 Jan 2017

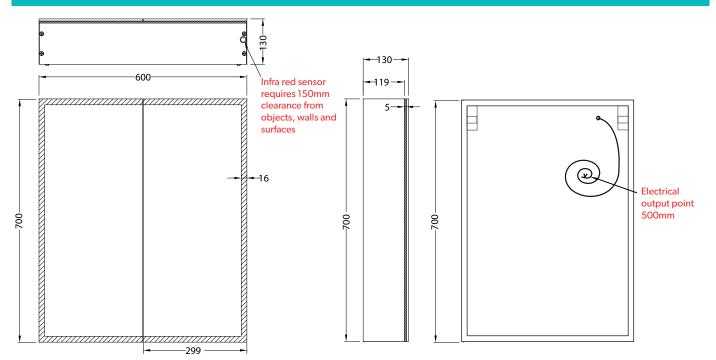
HiB recommend you receive the product before commencing with installation as all sizes and measurements are approximate. HiB try and ensure all measurements are as accurate as possible.

In the interest of continuous product development, HiB reserves the right to alter specification as necessary. E & OE.

## Qubic 50



## Qubic 60



#### **Electrical Safety Information**

HiB recommends that all electrical bathroom products should only be fitted by a suitably qualified, Part P registered electrician in accordance with current IEE regulations.

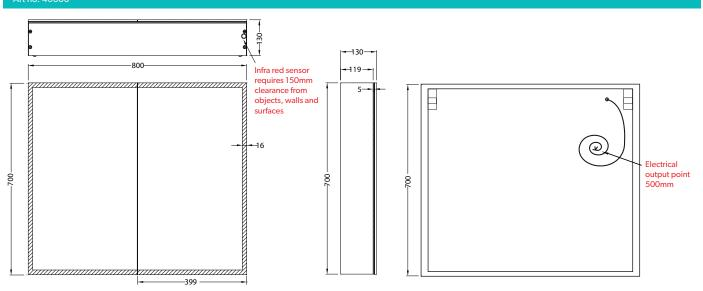
Ensure mains power supply is switched off before starting installation.

Before drilling, ensure there are no hidden cables or pipes in the wall.

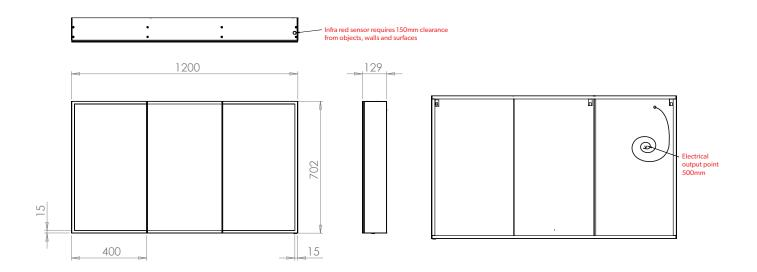
HiB recommend you receive the product before commencing with installation as all sizes and measurements are approximate. HiB try and ensure all measurements are as accurate as possible.

In the interest of continuous product development, HiB reserves the right to alter specification as necessary. E & OE.

## Qubic 80 Art no. 46600



## Qubic 120



#### **Electrical Safety Information**

HiB recommends that all electrical bathroom products should only be fitted by a suitably qualified, Part P registered electrician in accordance with current IEE regulations.

Ensure mains power supply is switched off before starting installation.

Before drilling, ensure there are no hidden cables or pipes in the wall.

# **Qubic** 50, 60, 80 & 120

|  |                        | Version No. 30.11.17  |
|--|------------------------|---|
|  | Product                | Qubic 50, Qubic 60, Qubic 80 & Qubic 120  |
|  | Art. No.               | Qubic 50: 46400, Qubic 60: 46500,<br>Qubic 80: 46600 & Qubic 120: 48000   |
|  | Product<br>Description | LED colour temperature changing single/double/triple door cabinet with senso switch, charging socket & soft close hinges. |

| Question  | Answer   |
|---|--|
| Nett weight (kg)  | Qubic 50: 13.5 kg / Qubic 60: 16 kg / Qubic 80: 19.5 kg/Qubic 120: 31kg  |
| Light Source  | LED  |
| Light Source Average Lifespan   | Average: 20,000 hr   |
| Total Rated Wattage (W)   | Qubic 50: 20.7w / Qubic 60: 22.5w / Qubic 80: 22.5w / Qubic 120: 35.1w   |
| Lumens (Lm)   | Qubic 50: 1152 lm / Qubic 60: 1246 lm / Qubic 80: 1456lm / Qubic 120: 3276lm   |
| Kelvins (k)   | Qubic 50, 60, 80 & 120: 3000 - 6400k   |
| Is the cabinet dimmable?  | No   |
| Energy Rating   | Class A  |
| Does the cabinet require an earth connection?                             | Yes  |
| Can I bypass the sensor so the cabinet comes on with the main room light? | No   |
| Is it cool white or warm white illumination?                              | Both - the cabinet is colour temperature changing  |
| What IP rating is the cabinet?  | All Qubic cabinets are IP44 rated  |
| How long is the warranty?   | 5 years from date of purchase on silvering coating on mirror<br>2 years from date of purchase on electrical components in the mirror |
|   |  |
|   |  |
|   |  |
|   |  |

### **Electrical Safety Information**

HiB recommends that all electrical bathroom products should only be fitted by a suitably qualified, Part P registered electrician in accordance with current IEE regulations.

Ensure mains power supply is switched off before starting installation.

Before drilling, ensure there are no hidden cables or pipes in the wall.

HiB recommend you receive the product before commencing with installation as all sizes and measurements are approximate. HiB try and ensure all measurements are as accurate as possible.

In the interest of continuous product development, HiB reserves the right to alter specification as necessary. E & OE.